



- 1. Call to Order & Orders of the Day
- 2. Public Record
- 3. Consent Calendar
- 4. Reports and Information Only
- 5. Public Comment
- 6. Noise Report/Community Noise Concerns
- 7. Business
- 8. Meeting Schedule and Agenda Items
- 9. Adjournment



- 1. Call to Order & Orders of the Day
- 2. Public Record
- 3. Consent Calendar
- 4. Reports and Information Only
- 5. Public Comment
- 6. Noise Report/Community Noise Concerns
- 7. Business
- 8. Meeting Schedule and Agenda Items
- 9. Adjournment



- 1. Call to Order & Orders of the Day
- 2. Public Record
- 3. Consent Calendar
- 4. Reports and Information Only
- 5. Public Comment
- 6. Noise Report/Community Noise Concerns
- 7. Business
- 8. Meeting Schedule and Agenda Items
- 9. Adjournment

### III. Consent Calendar



- Approval of the Minutes for the Regular Meeting on November 8, 2021
- Approval of the Minutes for the Special Study Session on January 26, 2022
- Approval of the Minutes for the Special Meeting on January 26, 2022



- 1. Call to Order & Orders of the Day
- 2. Public Record
- 3. Consent Calendar
- 4. Reports and Information Only
- 5. Public Comment
- 6. Noise Report/Community Noise Concerns
- 7. Business
- 8. Meeting Schedule and Agenda Items
- 9. Adjournment



- Chair Report
- Director
- Council Liaison
- Staff
- Commissioner Reports



- Chair Report
- Director
- Council Liaison
- Staff
- Commissioner Reports



- Chair Report
- Director
- Council Liaison
- Staff
- Commissioner Reports



- Chair Report
- Director
- Council Liaison
- Staff
- Commissioner Reports



- Chair Report
- Director
- Council Liasion
- Staff
- Commissioner Reports



- 1. Call to Order & Orders of the Day
- 2. Public Record
- 3. Consent Calendar
- 4. Reports and Information Only
- 5. Public Comment
- 6. Noise Report/Community Noise Concerns
- 7. Business
- 8. Meeting Schedule and Agenda Items
- 9. Adjournment

### Public Comments (Not on Agenda)



Members of the Public are invited to speak on any item that does not appear on today's Agenda and that is within the subject matter jurisdiction of the Commission. Meeting attendees are usually given two (2) minutes to speak on any discussion item and/or during open forum; the time limit is in the discretion of the Chair of the meeting and may be limited when appropriate.



- 1. Call to Order & Orders of the Day
- 2. Public Record
- 3. Consent Calendar
- 4. Reports and Information Only
- 5. Public Comment
- 6. Noise Report/Community Noise Concerns
- 7. Business
- 8. Meeting Schedule and Agenda Items
- 9. Adjournment

### Noise Report



# Norman Y Mineta San Jose International Airport Quarterly Noise Summary Q4 2021

|   |         |          |          |         | Year Over Year |            | Quarter Over Quarter |            |
|---|---------|----------|----------|---------|----------------|------------|----------------------|------------|
|   | October | November | December | Q4 2021 | Q4 2020        | Difference | Q3 2021              | Difference |
| Total Operations                              | 12,834  | 12,600   | 11,487   | 36,921  | 23,685         | 56%        | 35,634               | 4%         |
| Total Operations between 2330-0630            | 284     | 247      | 249      | 780     | 478            | 63%        | 826                  | -6%        |
| Air Carrier Operations between 2330-0630      | 129     | 119      | 144      | 392     | 180            | 118%       | 396                  | -1%        |
| General Aviation Operations between 2330-0630 | 155     | 128      | 105      | 388     | 298            | 30%        | 430                  | -10%       |
| Total Intrusions                              | 38      | 31       | 69       | 138     | 31             | 345%       | 151                  | -9%        |
| Total Non-Compliant Intrusions                | 2       | 8        | 13       | 23      | 16             | 44%        | 4                    | 475%       |
| Air Carrier Complaints                        | 1,541   | 801      | 2,431    | 4,773   | 2,007          | 138%       | 2,643                | 81%        |
| General Aviation Complaints                   | 443     | 201      | 545      | 1,189   | 205            | 480%       | 655                  | 82%        |
| Total Complaints                              | 1,984   | 1,002    | 2,976    | 5,962   | 2,212          | 170%       | 3,298                | 81%        |
| Total Engine Run-ups **                       | 0       | 0        | 0        | 0       | 0              | 0%         | 0                    | 0%         |
| South Flow Operations                         | 2,098   | 1,288    | 3162     | 6,548   | 1,274          | 414%       | 2,862                | 129%       |

<sup>\*\*</sup> High Power (>90%) Engine Run-ups during the Curfew Hours Only

Definitions

**Operation:** a takeoff or landing of an aircraft at the airport.

Intrusion: any operation by an unauthorized aircraft between the hours of 2330 and 0630.

Non-Compliant Intrusion: an Intrusion that did not meet the exemption criteria set forth in the municipal code.

Air Carrier: a commercial carrier utilizing aircraft as a means of transport of passenger or freight.

General Aviation: all flights other than scheduled Air Carrier service.

## Noise Report



|                  |                    | Year over Yea      | r          | Quarter Over Quarter |            |  |
|------------------|--------------------|--------------------|------------|----------------------|------------|--|
| City             | Complaints Q4 2021 | Complaints Q4 2020 | Difference | Complaints Q3 2021   | Difference |  |
| San Jose         | 164                | 392                | -58%       | 174                  | -6%        |  |
| Palo Alto        | 57                 | 5                  | 1040%      | 26                   | 54%        |  |
| Milpitas         | 3                  | 0                  | N/A        | 7                    | -133%      |  |
| Morgan Hill      | 0                  | 0                  | N/A        | 1                    | N/A        |  |
| Cupertino        | 20                 | 1                  | -100%      | 0                    | -100%      |  |
| Mountain View    | 178                | 18                 | 889%       | 17                   | 90%        |  |
| Sunnyvale        | 5,224              | 1,381              | 278%       | 2,450                | 53%        |  |
| Los Gatos        | 183                | 359                | -49%       | 307                  | -68%       |  |
| Los Altos        | 42                 | 6                  | N/A        | 71                   | -69%       |  |
| Santa Clara      | 38                 | 5                  | 660%       | 153                  | -303%      |  |
| Campbell         | 1                  | 0                  | N/A        | 1                    | N/A        |  |
| Saratoga         | 0                  | 0                  | N/A        | 0                    | N/A        |  |
| Other            | 7                  | 45                 |            | 34                   |            |  |
| Total Complaints | 5,917              | 2,212              | 167%       | 3,241                | 83%        |  |

### VI.B. Other Community Noise



 If a specific noise item is not listed on the agenda, the Commission may listen to the item, discuss it and/or refer it to the Director or place it on a future agenda but will not be able to take any action on the item at this meeting.



- 1. Call to Order & Orders of the Day
- 2. Public Record
- 3. Consent Calendar
- 4. Reports and Information Only
- 5. Public Comment
- 6. Noise Report/Community Noise Concerns
- 7. Business
- 8. Meeting Schedule and Agenda Items
- 9. Adjournment

### VIII. New Business



### **A.** Airport Connector

- B. Paging System
- C. Air Services Update
- D. Marketing Update
- E. Legislative Update

### VIII. New Business



- A. Airport Connector
- **B.** Paging System
- C. Air Services Update
- D. Marketing Update
- E. Legislative Update

## Terminal Paging System Upgrade



- The upgrade will involve replacing all hardware except for speakers and speaker wiring, and includes associated software updates needed for newer hardware
  - Most of the current hardware was installed in 2008, and the rest has been installed in various phases as the terminal has been built out
  - The upgrade will help ensure the continued reliability of the system and for future-proofing as much of the hardware is now beyond its stated useful life
  - The airport is currently on its last option of the current contract due to end in mid-July, which is why we went to RFP last year
- Contract scheduled to be executed in March 2022, awarded to the incumbent provider (SITA)
  - SITA was one of two proposers through the BAFO process
  - Three-year contract total for implementation, software, and maintenance amounts to \$1.55M + potential contingency
  - Seven years of software and maintenance options available

### VIII. New Business

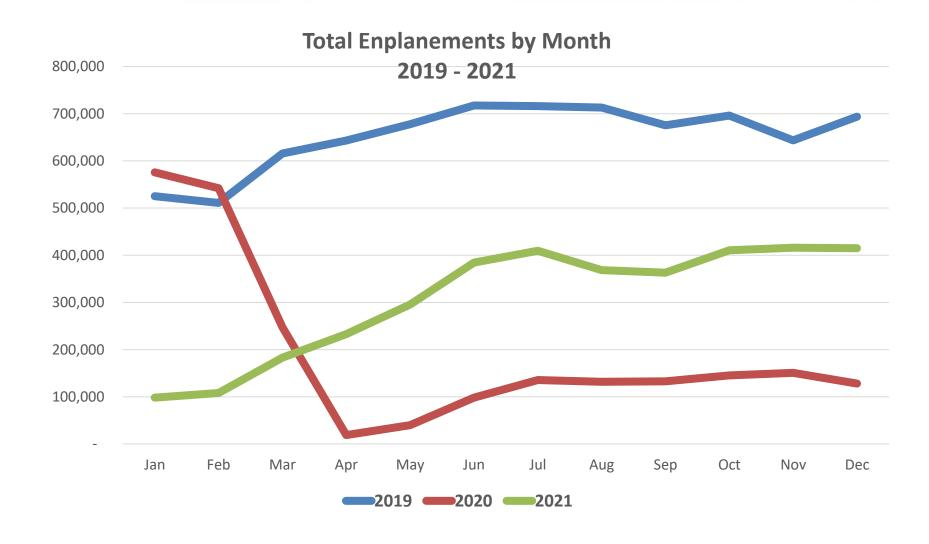


- A. Airport Connector
- B. Paging System
- **C.** Air Services Update
- D. Marketing Update
- E. Legislative Update

#### **Passenger Traffic**

#### **Recovery Flattened in Fall 2021**

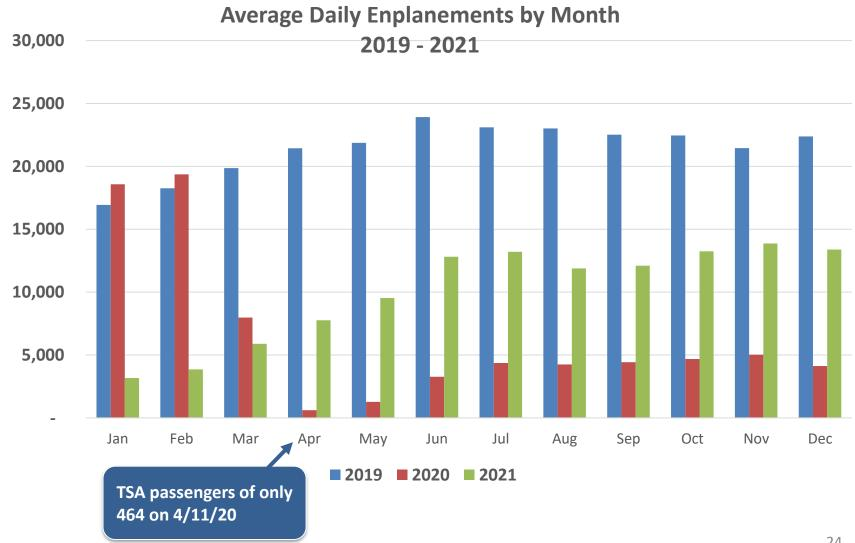




#### **Average Daily Enplanements**

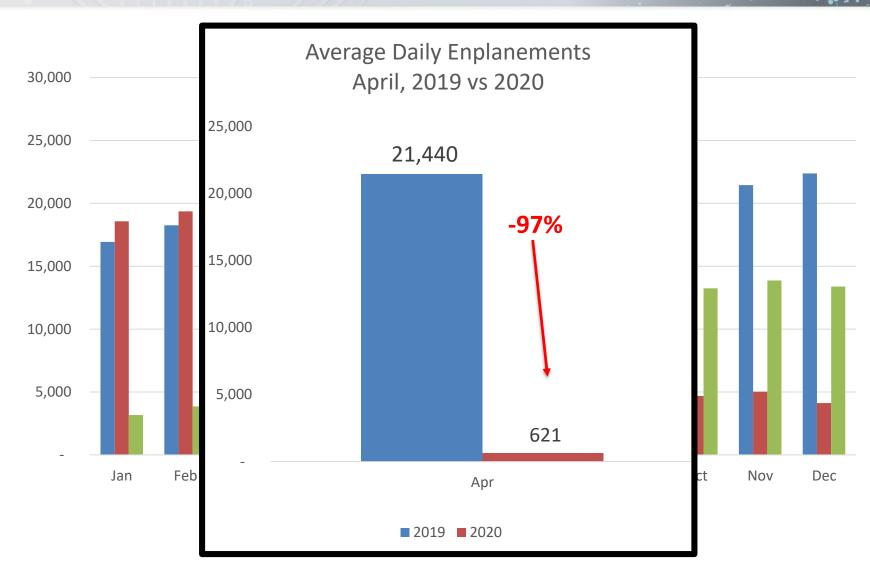






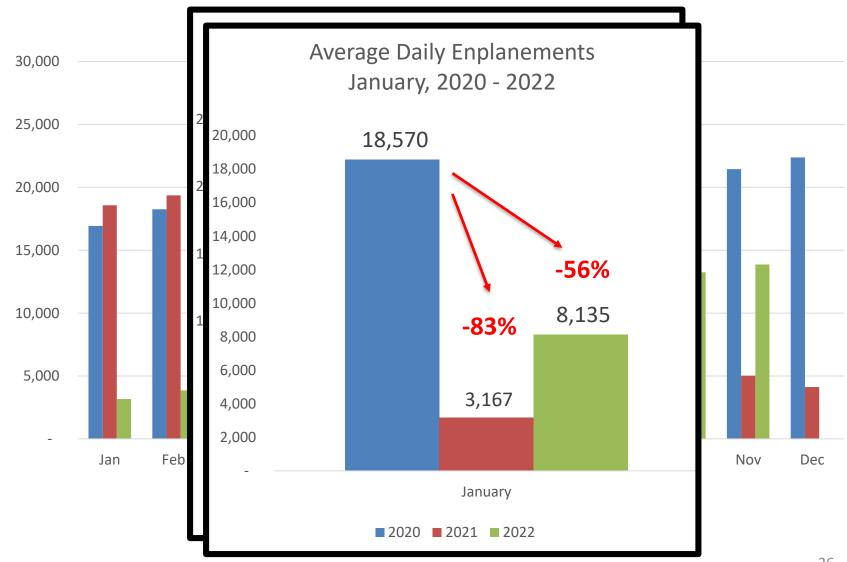
### **Average Daily Enplanements**





### **Average Daily Enplanements**

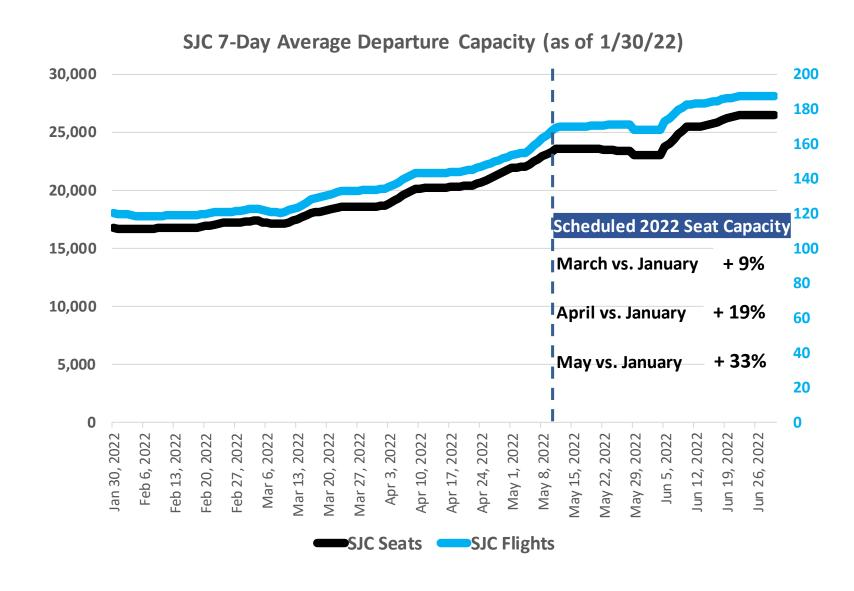




#### **SJC Airline Capacity Trends**

#### **Seats and Departures Continue to Rebound**

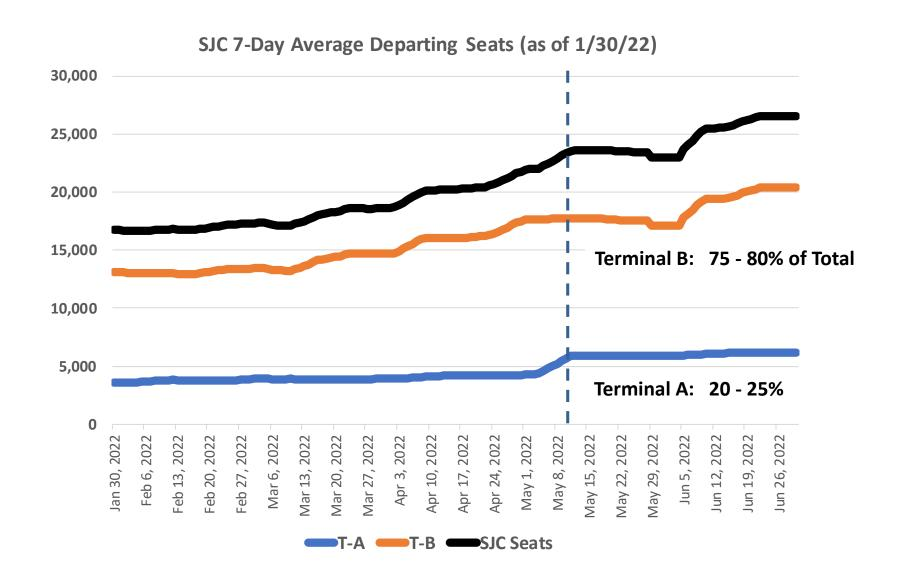




#### **SJC Airline Capacity Trends**

#### **Seats by Terminal Continue to Rebound**



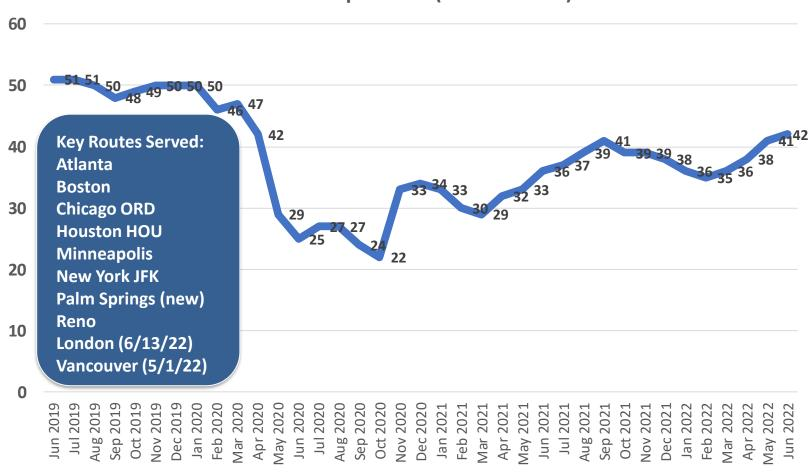


#### **SJC Airline Capacity Trends**

#### **Nonstop Routes Are Also Recovering**





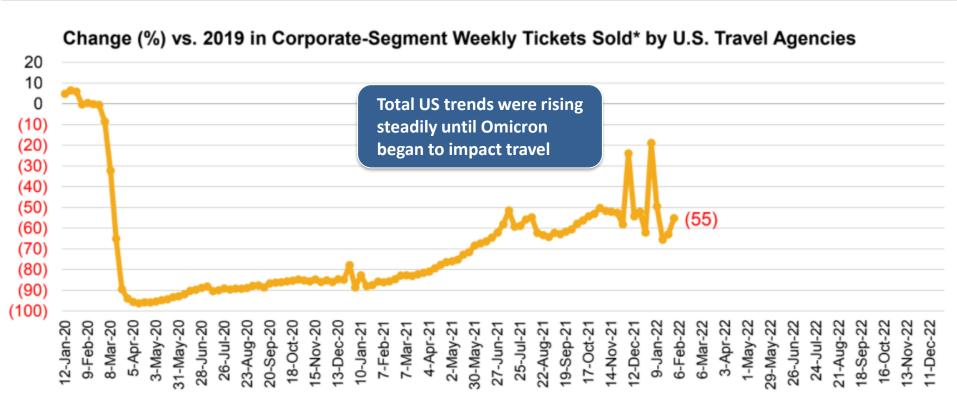


#### **US Corporate Sales**





#### Corporate Sales Remain Well Below 2019 Levels (US Trends Below)



Source: Airlines Reporting Corporation (ARC)

<sup>\*</sup> Results do not include sales of tickets purchased directly from airlines and are not net of refunds or exchanges.

### **Establishments Impacted\***



- Food and Beverage
- Retail
- Ground Handlers
- Rental Cars
- Airport Lounges
- Airlines
- Ground Transportation
- Federal (TSA and CBP)

<sup>\*</sup> Select List

### VIII. New Business



- A. Airport Connector
- B. Paging System
- C. Air Services Update
- **D.** Marketing Update
- E. Legislative Update

### VIII. New Business



- A. Airport Connector
- B. Paging System
- C. Air Services Update
- D. Marketing Update
- **E.** Legislative Update

### Legislative Update



TO: AIRPORT COMMISSION FROM: Matthew Kazmierczak

Manager of Strategy and Policy

**SUBJECT:** Legislative Update **DATE:** February 4, 2022

#### **FEDERAL**

#### Infrastructure Plan – The American Jobs Plan

The Biden Administration released a Bipartisan Infrastructure Law Guidebook that provides the latest guidance for state, local, Tribal, and territorial governments on more than 375 programs included in the Bipartisan Infrastructure Law (BIL), including the three major programs being administered by the Federal Aviation Administration (FAA) to upgrade and improve airport and air traffic infrastructure. While the guidance does not provide instructions for airports on how to access their share of grant



- 1. Call to Order & Orders of the Day
- 2. Public Record
- 3. Consent Calendar
- 4. Reports and Information Only
- 5. Public Comment
- 6. Noise Report/Community Noise Concerns
- 7. Business
- 8. Meeting Schedule and Agenda Items
- 9. Adjournment

### Meeting Schedule and Agenda Items

- Next meeting:
  - May 9, 2022
- Select Topics from the Workplan
  - Rates and Charges
  - Annual Commission Work Plan
  - Annual Commission Report
  - Election of Officers
  - DBE Goals
  - Legislative Update
  - Quarterly Noise Report Noise



- 1. Call to Order & Orders of the Day
- 2. Public Record
- 3. Consent Calendar
- 4. Reports and Information Only
- 5. Public Comment
- 6. Noise Report/Community Noise Concerns
- 7. Business
- Meeting Schedule and Agenda Items
- 9. Adjournment